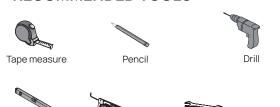


INSTALLING VANITY WITH TWO PEOPLE IS HIGHLY RECOMMENDED

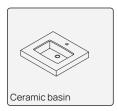
ASSEMBLY INSTRUCTIONS

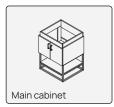
RECOMMENDED TOOLS



Calking gun

MAIN BODY PARTS





STEP 1

Level

Mounting cabinet

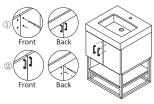




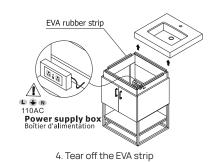
Spanner

2. Adjusting cabinet foot

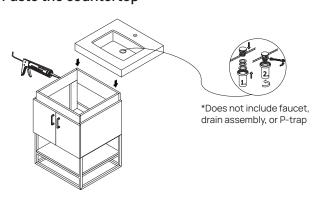
Screwdriver



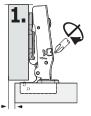
3. Install the handle



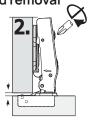
STEP 2 Paste the countertop



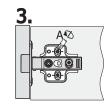
Door hinge installation and removal



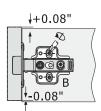
1. Side adjustment +0.08 -0.16



2. Adjustable cassette +0.11 -0.08



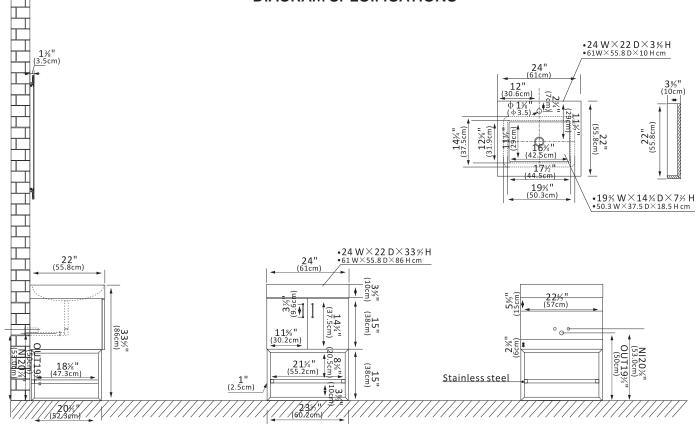
3. After adjustment, tighten A B $\,$



Loosen A B and adjust the height +0.08" -0.08"







VANITY CARE GUIDE

Vanity Care

- -Avoid direct contact of sharp objects as they can cause exterior damage.
- -Do not expose directly to the sun as it can cause aging and cosmetic damage.
- -Avoid placing hot objects onto the vanity surface.

Countertop Care

- -Kindly note that all our tops are sealed before shipping but may stain, scratch or chip because they are porous by nature.
- -Do not place hot items directly on the countertop as it can damage it.
- -To prevent ring marks or staining, dry immediately.
- -Place table mats beneath objects that can potentially scratch the surface.
- -Occasionally wash with a cloth dampened with warm water. If needed, apply a small amount of mild dishwashing liquid or soap to clean. Dry with a soft cloth.
- -Refrain from using chemical cleaners, sprays, abrasive cleaners, or products that contain lemon, vinegar, or other acids.
- -We advise to reseal top annually or when necessary.

Cleaning and maintenance

- -Avoid using cleaning products that contain Bleach or Ammonia.
- -Please use wood-friendly products on wooden base vanities.
- -To adequately clean exterior surfaces, use natural cleaning solutions or soap.



WARNING

This product can expose you to chemicals including Nickel compounds, which is known to the State of California to cause cancer. For more information visit www. P65Warning. ca. gov



WARNING

This product can expose you to to Glass wool fibers (inhalable and biopersistent), which is known to the State Of California to cause cancer. For more information, go towww. P65Warnings. ca. gov



WARNING

Serious or fatal crushing can occur from furniture tip over . To prevent tip over this furniture must be used with the wall attachment device(s)provided.

Screw(s)and plug(s)for the wall are not included. Use screw(s) And plug(s) suitable for your walls. If you are uncertain, seek professional Advice. Read and follow each step of the instruction carefully.